### 4. Activation

Push plunger rod to activate the safety mechanism. Depress until you sense two "clicks".

Activation can occur before or after the needle is withdrawn from the patient.



#### 5. Needle Retraction

The needle will disappear into the syringe and the plunger will be recessed into the barrel when activation is complete.

Discard immediately in the nearest sharps container.



### Don't Forget...

Aseptic technique and proper skin preparation of the site are essential. Follow your institution's policy for safe disposal of all medical waste.

### The BD Integra™ Syringe is available in an array of sizes for all **SubQ and IM injections.**

BD Integra™ 3mL Syringe with Detachable Needle			
Catalog #	Description	Gauge/Needle	Packaging
305269	3mL	25G x 5/8"	100/Box – 400/Case
305270	3mL	25G x 1"	100/Box – 400/Case
305271	3mL	23G x 1"	100/Box – 400/Case
305272	3mL	22G x 1½"	100/Box – 400/Case
305273	3mL	21G x 1"	100/Box – 400/Case
305274	3mL	21G x 1½"	100/Box – 400/Case
BD Integra™ Needles			
Catalog #	Description	Gauge/Needle	Packaging
305310	Retracting Ndl.	25G x 5/8"	100/Box – 1000/Case
305311	Retracting Ndl.	25G x 1"	100/Box – 1000/Case
305312	Retracting Ndl.	23G x 1"	100/Box – 1000/Case
305313	Retracting Ndl.	22G x 1½"	100/Box – 1000/Case
305275*	Blunt Fill Ndl.	18G x 1½"	100/Box – 1000/Case
305833*	Blunt Filter Ndl.	18G x 1½"	100/Box – 1000/Case
3mL Syringe Only			
Catalog #	Description	Gauge/Needle	Packaging
305283	3mL Syringe Only		100/Box – 400/Case

<sup>\*18</sup>G Blunt Fill and Filter Needles have a non-retracting needle

#### **REMEMBER:**

Safety-Engineered Devices are required in your **Custom and Standard Procedure Trays.** 

For more information call 1.888.237.2762



**BD Medical** 1 Becton Drive Franklin Lakes, NJ 07417

www.bd.com



### How to Use the **BD Integra™ Syringe**

1. Attachment Attach the BD Integra<sup>™</sup> needle onto the BD Integra<sup>™</sup> syringe with a push and a clockwise twist. If pre-attached, tighten the needle to the syringe prior to use.



2. Aspiration Pull the shield directly off of the needle. Draw up medication in accordance with established protocol.



### **BD Integra™ Syringe** with *Retracting* **BD PrecisionGlide™ Needle**


3. Injection Administer medication in accordance with established protocol, making sure that all medication has been dispensed.



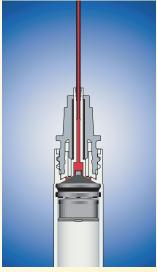
BD, BD Logo, and all other trademarks are property

## Tru-Lok™ Technology helps to lower medication waste

The BD Integra™ Syringe, with Tru-Lok™ technology, is designed to have significantly lower waste space volume as compared to a traditional BD luer connection.\* Less waste space can reduce drug wastage.

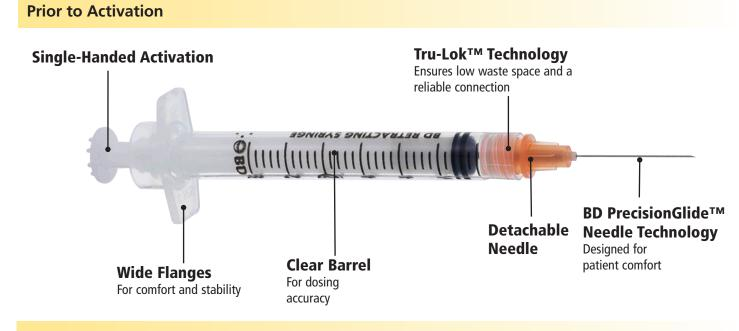


**BD™ Conventional** 3ml Syringe



BD Integra™ 3ml Syringe

# The BD Integra™ Syringe combines innovative technology with the BD quality and comfort you trust.



### **After Activation**



## The BD Integra™ Syringe Advantage



### BD PrecisionGlide™ Needle Technology

- Designed for patient comfort
- Leading brand of hypodermic needle technology in the U.S.

### **Tru-Lok™ Technology**

- Provides low waste space
- Creates a secure connection

### **Detachable Needle**

Allows clinicians to change needles for aspiration and administration

### Safe, One-Handed Activation

- Retracting needle disappears into the syringe barrel
- Eliminates exposure to used needle
- Requires virtually no change in technique

#### **Activation Choice**

- Activates before or after needle is withdrawn from the patient
- Complete dosing is ensured prior to activation